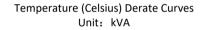
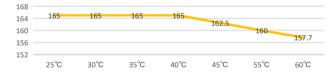


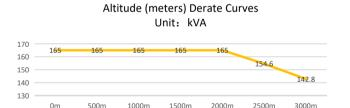
Comprehensive Power Solutions 8-4000kVA



MODEL			LSC165S3-6		
Power Pf.0.8	Standby	kVA	165		
	Standby	kW	132		
	Prime	kVA	150		
		kW	120		
	Frequency	Hz	60		
	Voltage	V	208/120; 220/127; 416/240; 440/254; 480/277		
	Rated speed	rpm	1800		







LEES generator sets meet the standards of ISO9001, CE, BS5000, ISO 8528, ISO 3046, IEC 60034, NEMA MG-1.22.

Standard reference Conditions:

Standard reference condition $25^{\circ}C$ (77°F) air inlet temp, 100m (328ft) A.S.L 30% relative humidity. Fuel consumption data with diesel fuel with specific gravity of 0.85 and conforming to BS 2869: 1998, Class A2.



Standard Features

>LEES Power provides one-source responsibility for the generating system and accessories.

> The generator set and its components are prototype-tested, factorybuilt, and production-tested.

 \succ The 60Hz generator set offers a AUS 2012 listing and CE 2015 listing.

>The generator set complies with ISO 8528-5, Class G3 requirements for transient performance.

>The generator set accepts rated load in one step.

>The 60Hz generator set engine is certified by the Environmental Protection Agency (EU or MEP) to conform to EU2、EU3 nonroad emissions regulations.(≤560KW)

➤A one-year limited warranty covers all systems and components. Two-, five-, and ten-year extended warranties are also available.

Generator Features

>The brushless, rotating-field generator has broadrange reconnectability.

>The pilot-excited, permanent-magnet generator (PMG) provides superior short-circuit capability

>Controllers are available for all applications. See controller features inside.

>The low coolant level shutdown prevents overheating (standard on radiator models only)

>Integral vibration isolation eliminates the need for under-unit vibration spring isolators

>An electronic, isochronous governor delivers precise frequency regulation.

>Electronic engine controls and a generator microprocessor controller combine to deliver one of the most advanced control systems in today's generator market.

RATINGS: All three-phase units are rated at 0.8 power factor. **Standby ratings**: Standby ratings apply to installations served by a reliable utility source. The standby rating is applicable to varying loads for the duration of a power outage. There is no overload capability for this rating. Ratings are in accordance with ISO-3046/1, BS 5514, AS 2789, and DIN 6271. **Prime power ratings**:Prime power ratings apply to installations where utility power is unavailable or unreliable. At varying load, the number of generator set operating hours is unlimited. A 10% overload capacity is available for one hour in twelve. Ratings are in accordance with ISO-8528/1, overload power in accordance with ISO-3046/1, BS 5514, AS 2789, and DIN 6271.For limited running time and base load ratings, consult LEES. Obtain the technical information bulletin (TIS-101) on ratings guidelines for the complete ratings definitions. LEES reserves the right to change the design or specifications without notice and without any obligation or liability whatsoever.



Cummins engine Model: 6BTAA5.9-G2

Main features:

· Accessory drive

Single Poly Vee belt drive for fan, alternator and water pump, with self-tension idle for minimum maintenance

· Complete rebuild ability

Cylinder block has multiple rebore capability. Service cylinder sleeves and valve guides are also available

- Compact size
- Easy for installation and ready access for routine maintenance
- Filters

Fleetguard spin-on fuel filter and full-flow lubricating oil filter

· Cold start capability

Minimum ambient temperature for unaided cold start -12°C

Minimum ambient temperature for aided (with coolant heater) cold start -35°C

Engine Specifications

Engine Brand	CLIMMINE
	CUMMINS
Engine Model	6BTAA5.9-G2
Cylinder No.& Configuration	6 cylinder Diesel L type
Working Mode	Turbocharged and air-cooled
	charge air
Bore x Stroke mm	102*120
Displacement L	5.9
Compression Ratio	17.3:1
Rated Power	132
Rated Speed	1800
Lubrication System ·····	Splash Lubrication
Lube Oil	Conforms above CF class or
	SAE10W-30,15w-40
Lube Oil Capacity L	16.4
Battery Capacity	6-QW-60(580)*2
Fuel Type	Diesel:0#(Summer),-
	10#(Winter),-35#(Cold)
Fuel Consumption 25% load	10
Fuel Consumption 50% load	17
Fuel Consumption 75% load	25
Fuel Consumption 100% load L/H	34





Alternator

Type Exciter type

Voltage regulator Insulation Material Temperature rise Bearing: quantity, type Coupling Amortisseur windings Rotor balancing Voltage regulation, no-load to full-load(with < 0.5% drift due to temp. variation One-step load acceptance Unbalanced load capability 4-Pole, Rotating-Field Brushless, Permanent-Magnet, Pilot Exciter Solid-State, Volts/Hz NEMA MG1, Class H Synthetic, Nonhygroscopic 130°C, 150°C Standby 1, Sealed Flexible Disc Full 125% 60 Hz, 150% 50 Hz 3-Phase Sensing, $\pm 0.25\%$

100% of Rating 100% of Rated Standby

- NEMA MG1, IEEE, and ANSI standards compliance for temperature rise and motor starting.
- Sustained short-circuit current of up to 300% of the rated current for up to 10 seconds.
- Sustained short-circuit current enabling downstream circuit breakers to trip without collapsing the generator field.
- Self-ventilated and dripproof construction.
- Superior voltage waveform from two-thirds pitch windings and skewed stator.
- Digital solid-state.volts-per-hertz voltage regulator with±0.25% no-load to full-load regulation.
- Brushless alternator with brushless pilot exciter for excellent load response.

Controller



Audiovisual annunciation with NFPA 110 Level 1 capability. Programmable microprocessor logic and digital display features. Safeguard circuit protection standard. 12- or 24-volt engine electrical system capability. Remote start, remote annunciation, and remote communication options. Refer to M6-46 for additional controller features and accessories

- **Key Features**
- 4-line back-lit LCD text display
- > Five key menu navigation
- Front panel editing with PIN protection
- LED and LCD alarm indication
- Customisable status screens
- Power save mode
- > Support for up to three remote display units
- > 9 configurable inputs
- > 8 configurable outputs
- Flexible sender inputs
- Configurable timers and alarms
- 3 configurable maintenance alarms
- Multiple date and time scheduler
- Configurable event log (250)
- Control logic facilities
- Easy access diagnostic page
- > CAN and Magnetic Pick-up / Alt. Sensing
- Fuel usage monitor and low fuel alarms
- Charger alternator failure alarm

- Manual speed control
- > Manual fuel pump control
- > Engine exerciser
- > "protections disabled" feature
- > kW overload protection
- Power monitoring
- Load switching (load shedding and dummy load outputs)
- Automatic load transfer
- Unbalanced load protection
- Independent Earth Fault trip
- USB connectivity
- Backed up real time clock
- Configurable display languages
- User selectable RS232 and RS485 communications
- SMS Messaging (additional external modem required)
- Additional display screens to help with modem diagnostics
- Integral PLC editor



Generating Sets Standard and Optional Features

Engine

- ➢ 4-stroke, water-cooled diesel engine
- Standard air filter
- Standard fuel filter
- Standard oil filter
- Oil temperature sensor
- Low coolant level sensor
- Radiator with blowing fan
- Industrial silence
- > Fuel water separator
- > Water jacket heater (optional)

Alternator

- Class H insulation
- IP23 Protection
- Automatic Voltage Regulator (AVR)
- PMG excitation
- > Single bearing alternator
- Class F or class B temperature rise (optional)
- Digital Voltage Regulator (optional)
- Double bearing (optional)
- Condensed heater (optional)
- IP41 Protection (optional)

Electrical system

- > Maintenance-free and anti-explosion battery
- Standard breaker
- ABB breaker (optional)
- ATS (optional)
- Battery charger (optional)
- GMS monitoring (optional)

Packing

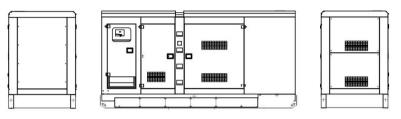
- Engine manual
- > Alternator manual
- > Gensets operation and maintenance manual
- Tool kit

Baseframe

- Forklift pockets
- Pulling slots
- > Earth wire protection
- > Built-in anti vibration mountings
- Fuel outlet value
- Standard fuel tank
- Enlarged fuel tank (optional)
- Separated fuel tank (optional)

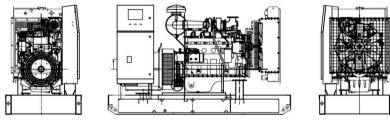


- Weatherproof & sound-attenated canopy
- Sound-absorbing material
- Lifting lug
- Emergency stop button
- Inside silencer



Overview Dimension & Weight

	LSC165S3-6 (Silent type)						
Conf	iguration	L= Length (mm)	W= Width (mm)	H= Height (mm)	Weight (kg)	Fuel Tank Capacity (L)	
Sile	nt Type	3360	1110	1700	1930	393	



	LSC165E3-6 (Open type)						
Configuration	L= Length (mm)	W= Width (mm)	H= Height (mm)	Weight (kg)	Fuel Tank Capacity (L)		
Open Type	2350	990	1450	1355	210		

Contact your distributor / dealer for more information

WUXI LEES POWER COMPANY LIMITED

NO.312 Highway, Luoshe Town, Wuxi, China, 214000 Tel: 86-510-85166446 Facebook: <u>www.facebook.com/leesgenerator</u> Web:<u>www.leespower.com</u> Email: <u>lees@leespower.com</u>

